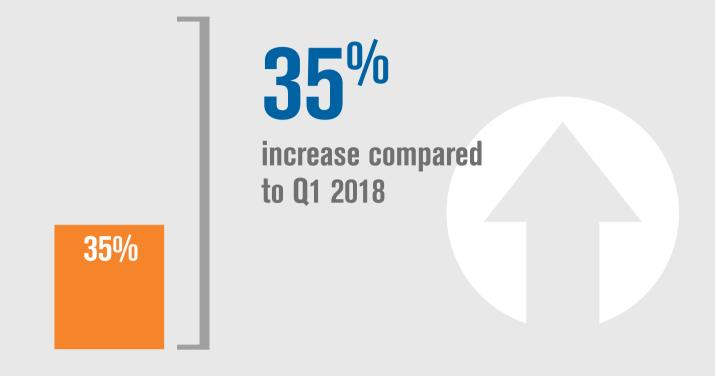
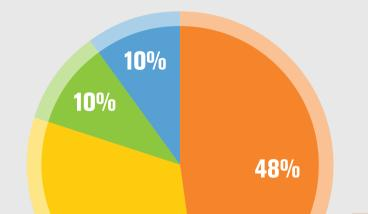
# **Q2 2018 DDOS ATTACK TRENDS**

Verisign has a unique view into distributed denial of service (DDoS) attack trends, including attack statistics, behavioral trends and future outlook. The below data contains observations and insights about attack frequency and size derived from mitigations enacted on behalf of customers of Verisign DDoS Protection Services from April to June 2018.

## **Number of DDoS Attacks**



# **Multi-Vector DDoS Attacks Remain Constant**



# **52**<sup>%</sup>

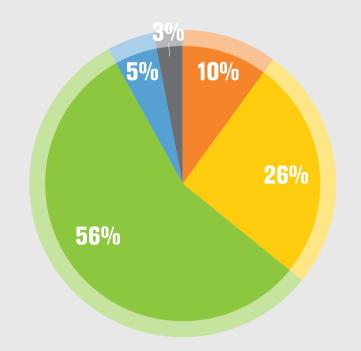
utilized at least two different attack types







# **Types of DDoS Attacks**





of attacks were User Datagram Protocol (UDP) floods

IP Fragment Attacks TCP Based UDP Based Layer 7 Other

# **Top 3 Industries Targeted**



2. 37% IT SERVICES/CLOUD/SAAS

3. **20%** MEDIA & ENTERTAINMENT

Download the full report and learn more about Verisign DDoS Protection Services at Verisign.com/DDoSTrends



### Verisign.com

©2018 VeriSign, Inc. All rights reserved. VERISIGN and other trademarks, service marks, and designs are registered or unregistered trademarks of VeriSign, Inc. and its subsidiaries in the United States and in foreign countries. All other trademarks are property of their respective owners.